


CMLO1770H Series

SMD Molding Power Inductor

Features

- 1、Magnetically shielded construction, low DC resistance;
- 2. The use of magnetic iron powder ensure capability for large current;
- 3、Low audible core noise;
- 4、Ideal for DC-DC converter applications in hand held personal computer and etc;
- 5、Frequency Range: up to 3.0MHz;
- 6、RoHS compliant。



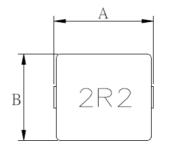
Applications

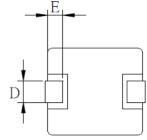
- 1、Smart phone、MID;
- Next-generation mobile devices with multifunction such as adding color TV and digital movie cameras;
- 3、Flat-screen TVs, blue-ray disc recorders, set top box;
- 4. Notebooks, desktop computers, servers, graphic cards;
- 5. Portable gaming devices, personal navigation systems, personal multimedia devices;
- 6、Automotive systems;
- 7、Telecomm base stations。

Lead Free Part Numbering

CMLO	1770	Н	2R2	Μ	Т	Т
(1)	(2)	(3)	(4)	(5)	(6)	(7)

- (1) Series Type
- (2) Dimension: A X C
- (3) Material Code
- (4) Inductance: $2R2=2.2\mu H$;
- 100=10μH; 101=100μH
- (5) Inductance Tolerance: M=±20%, Y=±30%
- (6) Company Code
- (7) Packaging : packed in embossed carrier tape







Dimensions

Series	A (mm)	B (mm)	C (mm)	D±0.3 (mm)	E±0.3 (mm)
CMLO1770H	17.50 Max	17.50 ±0.1	7.0 Max	11	2.0

cybermaxtech.com

CMLO1770H Series

♦ Specification

Part Number	INDUCTAN CE Lo(₽ H)	Rdc (mΩ) Max	Test a condition	SATURATION CURRENT(Isat) DC AMPS2 (Typ.)	HEAT RATING CURRENT(Idc) DC AMPS1 (Typ.)
CMLO1770H Series				(Typ.) _	(190.)
CMLO1770H2R2MTT	2.2	2.5	100KHz/1V	34	29
CMLO1770H3R3MTT	3.3	3.95	100KHz/1V	30	24
CMLO1770H4R7MTT	4.7	4.75	100KHz/1V	24	21
CMLO1770H6R8MTT	6.8	7.5	100KHz/1V	22	17
CMLO1770H8R2MTT	8.2	8.7	100KHz/1V	20	13
CMLO1770H100MTT	10	9.9	100KHz/1V	19	12
CMLO1770H150MTT	15	17	100KHz/1V	14.5	11
CMLO1770H220MTT	22	23	100KHz/1V	11.5	8.5
CMLO1770H330MTT	33	37	100KHz/1V	10	8.0
CMLO1770H470MTT	47	47	100KHz/1V	7.5	6.0
CMLO1770H680MTT	68	85	100KHz/1V	6.5	5.2
CMLO1770H101MTT	100	130	100KHz/1V	5.0	3.7

NOTES:

- 2. DC current (Isat) that will cause Lo to drop approximately 20%
- 3. All test data is referenced to $\mathbf{25}^\circ\!\mathbb{C}$ ambient
- 4. Operating Temperature Range -55 $^\circ\!\!\mathbb{C}$ to +150 $^\circ\!\!\mathbb{C}$
- 5. The part temperature (ambient + temp rise) should not exceed 150 $^\circ \! \mathbb{C}$
- under the worst operating conditions. Circuit design, component placement,
- $\ensuremath{\mathsf{PWB}}$ trace size and thickness, airflow and other cooling provisions all affect
- the part temperature. Part temperature should be verified in the end application.

cybermax

CMLO1770H Series

cybermaxtech.com

Reliability Test

ltem	Specification and Requirement	Test Method		
Solderability	 No case deformation or change in apperarance New solder coverage More than 90% 	1.Preheat: 155℃±5℃, 60S±2S 2.Tin: lead-free. 3.Temperature:245℃±5℃, flux 3.0S±0.5S.		
Mechanical shock	 No case deformation or change in apperarance △L/Lo≦±10% 	 1. Acceleration: 100G 2. Pulse time:: 6ms 3. 3 times in each positive and negative direction of mutual perpendicular directions 		
Mechanical vibration	 No case deformation or change in apperarance △L/Lo≦±10% 	1. The test samples shall be soldered to the board. Then it shall be submitted to below test conditions. Fre. Range 10~55Hz Total Amplitude 1.5mm Sweeping Method 10Hz to 55Hz to 10Hz Time For 2 hours on each X,Y,Z axis. 2. Recovery: At least 2 hours of recovery under the standard condition after the test, followed by the measurement within 24 ±2 hours.		
Thermal Shock	Inductance change: Within ± 10% Without distinct damage in appearance	 First -55°C for 30 minutes, last 125°C for 30 minutes as 1 cycle. Go through 1000 cycles. Max transfer time is 2 minutes. Measured at room temperature after placing for 24±2 hours 		
Humidity Resistance	Inductance change: Within ± 10% Without distinct damage in appearance	1.Reflow 2 times,2.85℃,85%RH,1000 hours3.Measured at room temperature after placing for24±2 hours		
Low temperature storage	Inductance change: Within ± 10% Without distinct damage in appearance	 Temperature: -55 ± 2°C Time: 1000 hours Measured at room temperature after placing for 24±2 hours 		
High temperature storage	Inductance change: Within ± 10% Without distinct damage in appearance	 Temperature: +125 ± 2°C Time: 1000 hours Measured at room temperature after placing for 24±2 hours 		

cybermaxtech.com

CMLO1770H Series

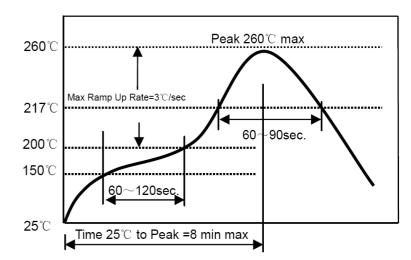
ey ser ma						
	Inductance change:	1、Run through IR reflow for 2 times;				
	Within ± 10% Without distinct damage	2、Place the 100mm X 40mm board into a fixture				
	in appearance	similar to the one shown in below Figure with the				
		component facing down				
		3、The apparatus shall consist of mechanical means				
		to apply a force which will bend the board (D) $x = 2$				
		mm minimum.				
		4、The duration of the applied forces shall be 60±5				
Board Flex		sec. The force is to be applied only once to the oard.				
		Support Solder Chip Printed circuit board before tr				
		45±2 45±2 KK0212-M				
		20 Probe to exert bending force				
		1.6 Radius 340				
		Printed circuit board under test Displacement -				
	No removal or split of the termination or	1. The test samples shall be soldered to the board				
	other defects shall occur.	2. Push the product vertically from the side of the				
		sample using the thrust tester.				
		3、Automotive electronics: 17.7N, 60S±1s, X ,				
Terminal		Ydirect.				
Strength		X direct				
		Y direct				

cybermaxtech.com

Recommended Soldering Technologies

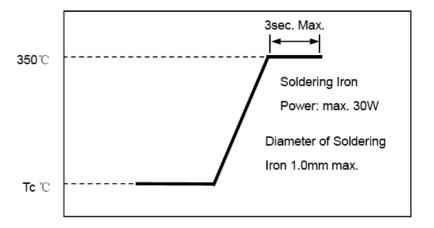
(1) Re-flowing Profile

Preheat condition: 150 ~200 °C/60~180sec. Allowed time above 217 °C: 80~120sec. Max temp: 260 °C Max time at max temp: 10 sec. Solder paste: Sn/3.0Ag/0.5Cu Allowed Reflow time: 2x max



(2) Iron Soldering Profile

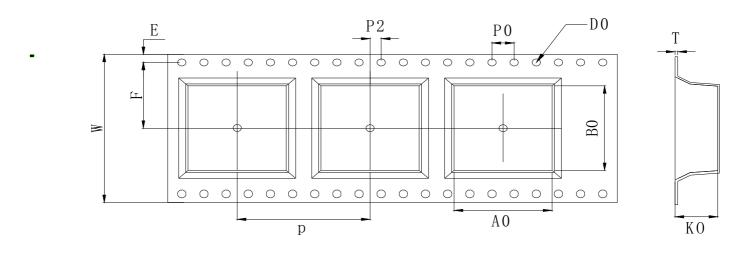
Iron soldering power: Max. 30W Pre-heating: 150°C/60sec. Soldering time: 3sec. Max. Solder paste: Sn/3.0Ag/0.5Cu Max.1 times for iron soldering





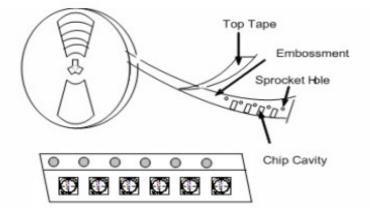
♦ Packaging Information

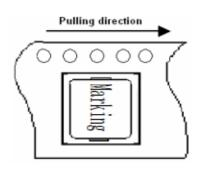
(1) Tape Packaging Dimensions (Unit: mm)



Turpo					Tape di	mensior	ns (mm)				
Туре	W	Ρ	P0	P2	D0	Т	A0	B0	K0	Е	F
CMLO1770	32 ±0.3	24 ±0.1	4.0 ±0.1	2.0 ±0.1	1.5 ±0.1	0.5 ±0.05	17.5 ±0.1	18.1 ±0.1	7.3 ±0.1	1.75 ±0.1	14.2 ±0.1

Taping Drawings (UNIT:mm)



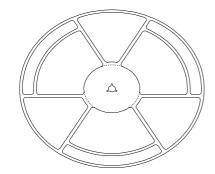


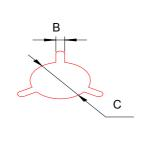


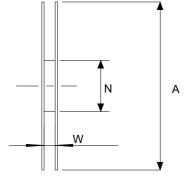
CMLO1770H Series

cybermaxtech.com

(2) Reel Dimensions (Unit: mm)







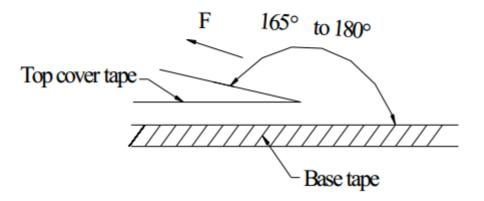
А	W	Ν	В	С
330±2.0	32.0±0.5	97±0.5	2.3±0.3	13.0±0.2

(3) Packaging Quantity(PCS)

Tumo		Standard Quantity	
Туре	Reel	Inner box	Carton box
CMLO1770	200 pcs / reel	2Reel / box (400 pcs)	3 Middle boxes, (1200 pcs)

(4) Peel force of top cover tape

The peel speed shall be about 300mm/minute The peel force of top cover tape shall be between 0.1 to 1.3 N





CMLO1770H Series

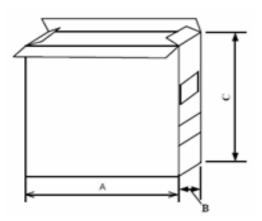
(5) Reel Label

- Label on the reel
- Customer's part Number
- Lot Number
- Quantity
- date code

Shipping Label

- Customer's part Number
- Manufacturer's part Number
- Quantity
- date code

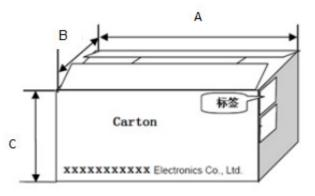
(6) Inner Box



Packaging type	A (mm)	B (mm)	C (mm)
lnner box	335	70	340

标签

(7) Carton



Packaging type	A (mm)	B (mm)	C (mm)
type	360	360	360